

NAME DATE DRAWN 8/5/21 CHECKED ENG APPR.

ALL DIMENSIONS ARE IN INCHES AND ARE NOMINAL. DIMENSIONS ON ACTUAL TRAILER MAY VARY FROM WHAT IS SHOWN ON PRINT BASED ON ACTUAL FRAMING AND TRAILER STRUCTURE. UNLESS NOTED AS CRITICAL

TEMPLATE BGSA8.5x40TTA FLOORPLAN

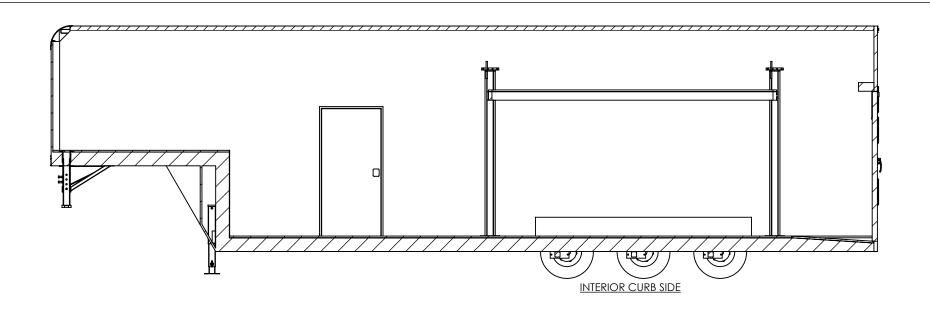
inTech Trailers

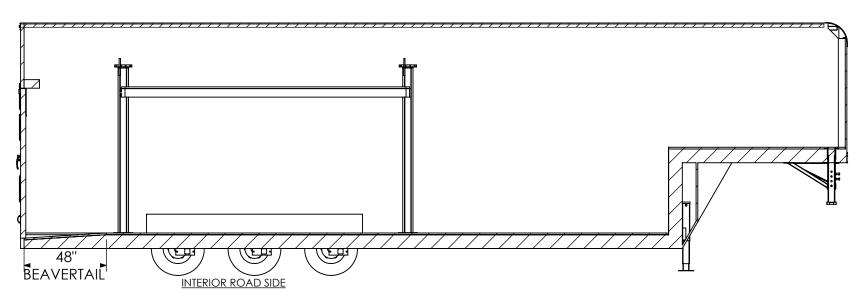
PROPRIETARY AND CONFIDENTIAL THE INFORMATION CONTAINED IN THIS DRAWING IS THE SOLE PROPERTY OF INTECH TRAILERS. ANY REPRODUCTION IN PART OR AS A WHOLE WITHOUT THE WRITTEN PERMISSION OF INTECH TRAILERS IS PROHIBITED.

DWG. NO. REV. Α BGSA8.5 TTA Trailer Assembly SCALE: 1:54 SHEET 1 OF 4

GRID = 12" x 12"

T:\SolidWorks CAD\Work Standards\Grid Prints\BGSA\





STANDARD:

- INTERIOR HEIGHT - 120" - ENTRANCE DOOR - 36"

PROPRIETARY AND CONFIDENTIAL

THE INFORMATION CONTAINED IN THIS DRAWING IS THE SOLE PROPERTY OF INTECH TRAILERS. ANY REPRODUCTION IN PART OR AS A WHOLE WITHOUT THE WRITTEN PERMISSION OF INTECH TRAILERS IS PROHIBITED.

NAME DATE DRAWN 8/5/21 NjM CHECKED

ENG APPR.

ALL DIMENSIONS ARE IN INCHES AND ARE NOMINAL. DIMENSIONS ON ACTUAL TRAILER MAY VARY FROM WHAT IS SHOWN ON PRINT BASED ON ACTUAL FRAMING AND TRAILER STRUCTURE. UNLESS NOTED AS CRITICAL


inTech Trailers

TEMPLATE BGSA8.5x40TTA INTERIOR SIDES

DWG. NO. BGSA8.5 TTA Trailer Assembly

SHEET 2 OF 4 SCALE: 1:56

REV.



PROPRIETARY AND CONFIDENTIAL

THE INFORMATION CONTAINED IN THIS DRAWING IS THE SOLE PROPERTY OF INTECH TRAILERS. ANY REPRODUCTION IN PART OR AS A WHOLE WITHOUT THE WRITTEN PERMISSION OF INTECH TRAILERS IS PROHIBITED.

NAME DATE DRAWN NjM 8/5/21 CHECKED ENG APPR.

ALL DIMENSIONS ARE IN INCHES AND ARE NOMINAL. DIMENSIONS ON ACTUAL TRAILER MAY VARY FROM WHAT IS SHOWN ON PRINT BASED ON ACTUAL FRAMING AND TRAILER STRUCTURE. UNLESS NOTED AS CRITICAL

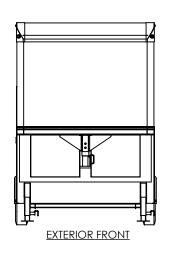
TEMPLATE

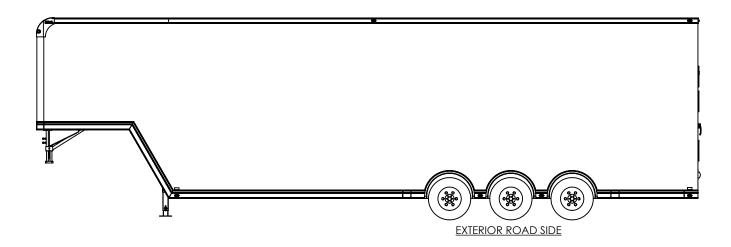
BGSA8.5x40TTA INTERIOR FRONT

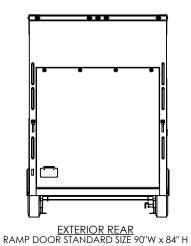
 DWG. NO.
 REV.

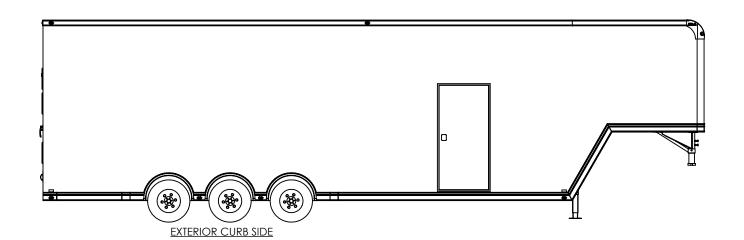
 BG\$A8.5 TTA Trailer Assembly
 A

 SCALE: 1:25
 SHEET 3 OF 4









PROPRIETARY AND CONFIDENTIAL

THE INFORMATION CONTAINED IN THIS DRAWING IS THE SOLE PROPERTY OF INTECH TRAILERS. ANY REPRODUCTION IN PART OR AS A WHOLE WITHOUT THE WRITTEN PERMISSION OF INTECH TRAILERS IS PROHIBITED.

	NAME	DATE	inTech Trailers
DRAWN	NjM	8/5/21	TEMPLATE BGSA8.5x40TTA EXTERIOR
CHECKED			
ENG APPR.			

ALL DIMENSIONS ARE IN INCHES AND ARE NOMINAL. DIMENSIONS ON ACTUAL TRAILER MAY VARY FROM WHAT IS SHOWN ON PRINT BASED ON ACTUAL FRAMING AND TRAILER STRUCTURE. UNLESS NOTED AS CRITICAL

ATE x40TTA OR

DWG. NO. REV. BGSA8.5 TTA Trailer Assembly SCALE: 1:70 SHEET 4 OF 4